

Series SX402 Panel mount text displays



The brilliant bright vacuum fluorescent display provides an excellent and high-contrast typeface even at adverse lighting conditions.



Standard units

Type designation Character height

Dimensional drawing



2 x 20 characters
SX402-220/05/0G-001/0B-xx
5 mm
A



4 x 20 characters	2 x 40 characters
SX402-420/05/0G-001/0B-xx	SX402-240/05/0G-001/0B-xx
5 mm	5 mm
A	В



2 x 20 characters
SX402-220/09/0G-001/0B-xx
9 mm

Menu-guided parameterization

In the menu mode a menu appears in the display. Operation modes, parameters and device functions are defined in the menu.

Data interfaces

The displays support the interfaces for the industrial communication: field buses, serial and parallel interfaces.

Compact design

The devices are characterized by a compact design with a minimal installation depth.

Text memory

Fixed texts which can be called up via an address are stored in the text memory. This operating mode is advantageous if recurring texts are displayed (except units with Profibus interface).

Individual line selection

Longer texts are written automatically across all lines and paged in the display (paging). If the lines are to show texts that are independent from each other they can be controlled selectively (not in connection with parallel data interface).





Data interface

 Ethernet TCP/IP
 SX402-xxx/xx/xx-xxx/xx-E0

 Profibus DP
 SX402-xxx/xx/xx-xxx/xx-K0

 Modbus RTU
 SX402-xxx/xx/xx-xxx/xx-M0

 RS485/RS232
 SX402-xxx/xx/xx-xxx/xx-S0

 20 mA TTY/RS232
 SX402-xxx/xx/xx-xxx/xx-T0

 Parallel BCD/binary
 SX402-xxx/xx/xx-xxx/xx-P0

Technical data

Power supply $24 \text{ V DC} \pm 15 \text{ %, galvanically isolated,}$

protected against reversed polarity

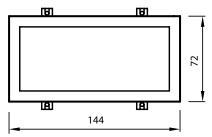
Protection type IP65 front

Connecting technology plug-in screw-type terminals,

Profibus 9-pin sub-D socket

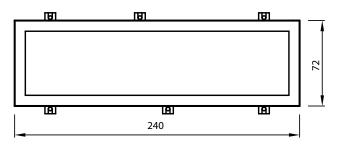
Detailed technical data see operating instructions.

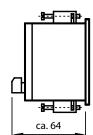
Dimensional drawing A



Dimensions in mm

Dimensional drawing B







www.siebert-group.com

GERMANY
Siebert Industrieelektronik GmbH
Siebertstrasse
D-66571 Eppelborn
Phone +49 6806 980-0
Fax +49 6806 980-999
info.de@siebert-group.com

Siebert France Sarl 4 rue de l'Abbé Louis Verdet F-57200 Sarreguemines Phone +33 3 87 98 63 68 Fax +33 3 87 98 63 94 info.fr@siebert-group.com

FRANCE

ITALY
Siebert Italia Srl
Via Galileo Galilei 2/A
I-39100 Bolzano (BZ)
Phone +39 0471 053 753
Fax +39 0471 053 754
info.it@siebert-group.com

THE NETHERLANDS Siebert Nederland B.V. Jadedreef 26 NL-7828 BH Emmen Phone +31 591 633 444 Fax +31 591 633 125 info.nl@siebert-group.com AUSTRIA Siebert Österreich GmbH Simmeringer Hauptstrasse 24 A-1110 Wien Phone +43 1 740 401 53 info.at@siebert-group.com SWITZERLAND Siebert AG Bützbergstrasse 2 CH-4912 Aarwangen Phone +41 62 922 18 70 Fax +41 62 922 33 37 info.ch@siebert-group.com

INTERNATIONAL

Argentina, Australia, China, Colombia, Czech Republic, Denmark, Estonia, Finland, Hong Kong, Iceland, India, Israel, Korea, Malaysia, Mexico, Norway, Poland, Singapore, Slovenia, South Africa, Spain, Turkey, United Kingdom

Siebert®, LRD® and XC-Board® are registered trademarks of Siebert Industrieelektronik GmbH. All other product names mentioned herein may be trademarks or registered trademarks of their respective owners. All information and data included in this documentation is provided without guarantee and is subject to change at any time without prior notification. All illustrations shall be without obligation and cannot be considered binding. The products shown may contain optional equipment. Availability and technical specifications are subject to change without prior notice. All rights to this documentation are reserved. Our current terms and conditions of sale and delivery apply exclusively (see www.siebert-group.com, available upon request). 04-10.00.EN.0102